

2019 PRODUCT CATALOG



LZ1 LOUNGE CHAIR

The LZ Lounge Chair is a winner of the 2018 Good Design Award by The Chicago Athenaeum Museum of Architecture and Design and Metropolitan Arts Press Ltd. This chair has good presence, but we kept its profile slim and airy while also using a slightly canted angle. Hand-Dyed tanned leather is wrapped around the powder coated steel frame and then cinched with a corset-style tie using waxed cotton lace. The arms are finished with walnut accents. The LZ1 shown here is brown leather with a black frame and walnut arms.

DIMENSIONS

Arms:

28.5"W x 31"D x 28.5"H

AVAILABLE FINISHES

Frame: Black powder coat, white powder

coat, raw steel with clear powder

coat, brass

Leather: Brown, tan, black, natural,

oxblood, red

Hardwood Walnut, Ebonized Walnut, Red

Birch, Mangaris (outdoor

hardwood)

LEAD TIME CUSTOMIZEABLE









LZ1 LOUNGE CHAIR

BRASS FRAME

The LZ Lounge Chair is a winner of the 2018 Good Design Award by The Chicago Athenaeum Museum of Architecture and Design and Metropolitan Arts Press Ltd. The LZ1 Chair has good presence, but we kept its profile slim and airy while also using a slightly canted angle. Hand-Dyed tanned leather is wrapped around the brass-coated steel frame and then cinched with a corset-style tie using waxed cotton lace. The arms are finished with walnut accents. The LZ1 is shown here is in Oxblood leather on a brass frame.

DIMENSIONS

28.5"W x 31"D x 28.5"H

AVAILABLE FINISHES

Frame: Brass

Leather: Brown, tan, black, natural,

oxblood, red

Hardwood Walnut, Ebonized Walnut,

Arms: Red Birch

LEAD TIME CUSTOMIZEABLE









LZ2 LOUNGE CHAIR

The LZ Lounge Chair is a winner of the 2018 Good Design Award by The Chicago Athenaeum Museum of Architecture and Design and Metropolitan Arts Press Ltd. The LZ2 Chair is built off the same frame as our LZ1 Lounge Chair. We created this variation with the outdoors in mind, but it could easily work indoors as well. We've wrapped marine-grade cotton rope around the black powder coated steel frame to create a comfortable lounging experience. The arms are finished with Mangaris accents. Mangaris is an Indonesian hardwood that is suitable for outdoor use.

DIMENSIONS

28.5"W x 31"D x 28.5"H

AVAILABLE FINISHES

Frame: Black powder coat, white powder

coat, raw steel with clear powder

coat, brass

Rope: White, Black

Hardwood Walnut, ebonized Walnut, Arms:


Red Birch, Mangaris (outdoor

hardwood)

LEAD TIME CUSTOMIZEABLE









LZ3 LOUNGE CHAIR

The LZ Lounge Chair is a winner of the 2018 Good Design Award by The Chicago Athenaeum Museum of Architecture and Design and Metropolitan Arts Press Ltd. The LZ3 Chair is made on the same frame as our LZ1 and LZ2 lounge chairs. Natural tanned leather is sealed and then wrapped around the steel frame and then cinched with a corset-style tie using waxed cotton lace. The back of the chair is made of woven cotton rope to create a supportive, yet comfortable lounging experience. The arms are finished with Red Birch accents. This LZ3 is shown on a custom-colored, light blue frame.

DIMENSIONS

28.5"W x 31"D x 28.5"H

AVAILABLE FINISHES

Frame: Black powder coat, white powder

coat, raw steel with clear powder

coat, brass

Rope: White, Black

Leather: Brown, tan, black, natural,

oxblood, red

Hardwood Walnut, Ebonized Walnut,

Arms: Red Birch, Mangaris (outdoor

hardwood)

LEAD TIME CUSTOMIZEABLE









LS1 OTTOMAN

BRASS FRAME

The LS1 Ottoman has been built to pair with our LZ Lounge Chair series. Like the LZ chairs, hand-dyed tanned leather is wrapped around a steel frame and then cinched with a corset-style tie using waxed cotton lace on the underside. The LS1 is shown here with oxblood leather on a brass-coated steel frame.

DIMENSIONS

24"W x 17"D x 16"H

AVAILABLE FINISHES

Frame: Black powder coat, white powder

coat, raw steel with clear powder

coat, brass

Leather: Brown, tan, black, natural,

oxblood, red

LEAD TIME CUSTOMIZEABLE

6-8 weeks Yes









LD1 DINING CHAIR BRASS FRAME

The LD is Fluxco Design's dining chair option. The LD1 features a solid hardwood frame and genuine hand dyed leather slings. The leather back support is stretched and tied corset-style to the steel frame. Shown here with a brass-coated frame, walnut base, and black leather slings.

DIMENSIONS

19"W x 18"D x 32"H (to back); 18"H (seat height)

AVAILABLE FINISHES

Steel

Brass

Frame:

Leather:

Brown, tan, black, natural,

oxblood, red

Hardwood

Walnut. Ebonized Walnut.

Frame:

Red Birch

LEAD TIME

CUSTOMIZEABLE

8-10 weeks

Yes







LD3 DINING CHAIR

The LD is Fluxco Design's dining chair option. The legs are shaped from solid walnut and a leather sling is mounted to form the seat bottom. Steel rod is shaped to create the upper frame and cotton rope is hand wound for a supportive backing. Shown here with a black steel frame, walnut base, natural leather sling, and white rope.

DIMENSIONS

19"W x 18"D x 32"H (to back); 18"H (seat height)

AVAILABLE FINISHES

Steel Black powder coat, white powder Frame:

coat, raw steel with clear powder

coat, brass

Rope: White, Black

Leather: Brown, tan, black, natural,

oxblood, red

Hardwood Walnut, Ebonized Walnut,

Arms: Red Birch

LEAD TIME CUSTOMIZEABLE







LD3 DINING CHAIR **BRASS FRAME**

The LD is Fluxco Design's dining chair option. The legs are shaped from solid walnut and a leather sling is mounted to form the seat bottom. Steel rod is shaped to create the upper frame and cotton rope is hand wound for a supportive backing. Shown here with brass-coated steel frame, walnut base, black leather sling, and black rope.

DIMENSIONS

19"W x 18"D x 32"H (to back); 18"H (seat height)

AVAILABLE FINISHES

Steel

Brass

Frame:

Rope:

White, Black

Leather:

Brown, tan, black, natural,

oxblood, red

Hardwood Walnut, Ebonized Walnut,

Arms:

Red Birch

LEAD TIME

CUSTOMIZEABLE

8-10 weeks

Yes







MISTO CHAIR

The Misto Chair is an exploration in both shape and mixed materials. The top of the Misto is made from a proprietary material application that combines laminated cloth and leather to create a rounded and airy back. The base is made from solid hardwood, shown here in walnut. The seat area is shaped and then suspended between two angular legs.with a bent-steel accent.

DIMENSIONS

20.5"W x 23"D x 30"H (to back); 18"H (seat height)

AVAILABLE FINISHES

Steel Black powder coat, white powder coat, raw steel with clear powder

coat, brass

Leather: Brown, tan, black, natural,

Back: oxblood, red

Hardwood Walnut, ebonized Walnut, red

Base: birch

LEAD TIME CUSTOMIZEABLE









LC1 COFFEE TABLE

The LC1 Coffee Table has a steel frame that has been welded to create an angular floating base.. The top is made from solid hardwood walnut which has been laminated, planed, and finished with a soft hand-rolled edge.

DIMENSIONS

48"W x 24"D x 18"H

AVAILABLE FINISHES

Steel Black powder coat, white powder rame: coat, raw steel with clear powder

coat, brass

Hardwood Walnut, Ebonized Walnut,

Tabletop: Red Birch

LEAD TIME CUSTOMIZEABLE

6-8 weeks Yes









Z TABLE

This side table is made entirely from solid hardwood, shown here in walnut. Its cantilever frame has been shaped by hand to create an angular base while the top is then laminated, planed, and finished with a soft hand-rolled edge.

DIMENSIONS

12"W x 23"D x 18"H

AVAILABLE FINISHES

Hardwood Walnut, Ebonized Walnut,Frame: Red Birch, Mangaris (outdoor

hardwood)

LEAD TIME CUSTOMIZEABLE

6-8 weeks Yes







INDOOR SIDE TABLE MARBLE TOP (LIMITED EDITION)

This side table features a solid steel frame with marble top.

DIMENSIONS

18"W x 18"D x 14"H

AVAILABLE FINISHES

Steel Black powder coat, white powder Frame: coat, raw steel with clear powder

coat, brass

Tabletop: Marble

LEAD TIME CUSTOMIZEABLE

4-6 weeks Yes, base only









INDOOR SIDE TABLE

This side table features a solid steel frame with hardwood top. Shown here in two different options: pink base with red birch top and black base with walnut top.

DIMENSIONS

18"W x 18"D x 14"H

AVAILABLE FINISHES

Steel Black powder coat, white powder Frame: coat, raw steel with clear powder

coat, brass

Hardwood Walnut, Ebonized Walnut,

Tabletop: Red Birch

LEAD TIME CUSTOMIZEABLE

4-6 weeks Yes









OUTDOOR SIDE TABLES

Outdoor side tables are solid steel construction with your choice of powder coat. Two leg styles are available: round and square.

DIMENSIONS

18"W x 18"D x 14"H

AVAILABLE FINISHES

Steel Frame: Black powder coat, white powder coat, raw steel with clear powder

coat

LEAD TIME

CUSTOMIZEABLE

4-6 weeks

Yes









FLOATING CONSOLE

Influenced by automotive design, our floating console is hand-shaped from solid hardwood and features solid brass inlays. This piece is designed to work as a floating console for use in an area such as an entryway or as a desk as shown here.

DIMENSIONS

64"W x 13"D x 8"H

AVAILABLE FINISHES

Inlays: Brass, Aluminum, Ebony

Hardwood Walnut, Ebonized Walnut,

Frame: Red Birch

LEAD TIME CUSTOMIZEABLE









FLOATING SHELVES

Our floating shelf system is made from hand-shaped solid hardwood topped with genuine leather. Shelves are fixed to the wall using a proprietary pin system with no visible hardware. The dimensions of the shelves can be customized to your needs to fit length and depth requirements.

DIMENSIONS

12", 24" and 36" long, custom lengths available.

AVAILABLE FINISHES

Leather: Brown, tan, black, natural,

oxblood, red


Hardwood Walnut, Ebonized Walnut,

Frame: Red Birch


LEAD TIME CUSTOMIZEABLE

4-6 weeks Yes













All pieces are manufactured by Fluxco Design in Los Angeles, California











All pieces are manufactured by Fluxco Design in Los Angeles, California













All pieces are manufactured by Fluxco Design in Los Angeles, California











All pieces are manufactured by Fluxco Design in Los Angeles, California